

THE MAYFIELD II

4 BED | 2.5 BATH



ELEVATION C



ELEVATION A



ELEVATION B







THE MAYFIELD II

4 BED | 2.5 BATH DINING FAMILY ROOM OPT. CORNER FIREPLACE PATIO DINING FAMILY ROOM 妝 (WH PANTRY FOYER 2 CAR GARAGE COVERED PORCH

MAIN FLOOR

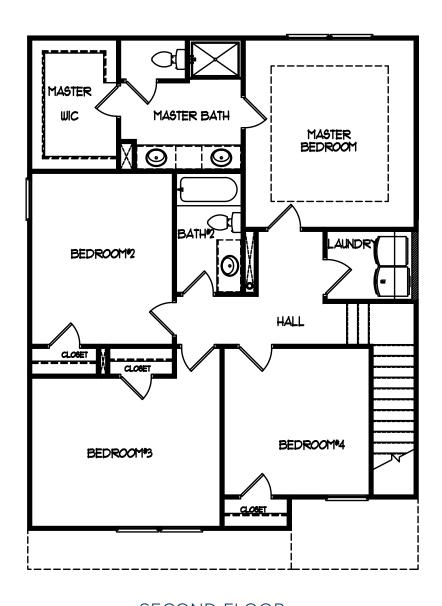


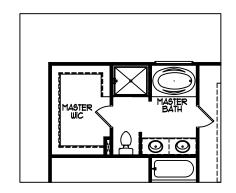




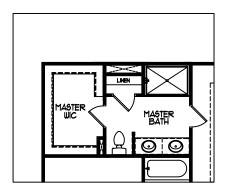
THE MAYFIELD II

4 BED | 2.5 BATH





OPT. MASTER BATH WITH SHOWER AND GARDEN TUB



OPT. MASTER BATH SUPER SHOWER

SECOND FLOOR



